





FORT WAYNE FIRE DEPARTMENT





Fire Stations 18 Sworn Firefighters 351 Civilians 10



Staffed Apparatus 27

18 Engines

5 Ladder Trucks

4 Battalion Chiefs

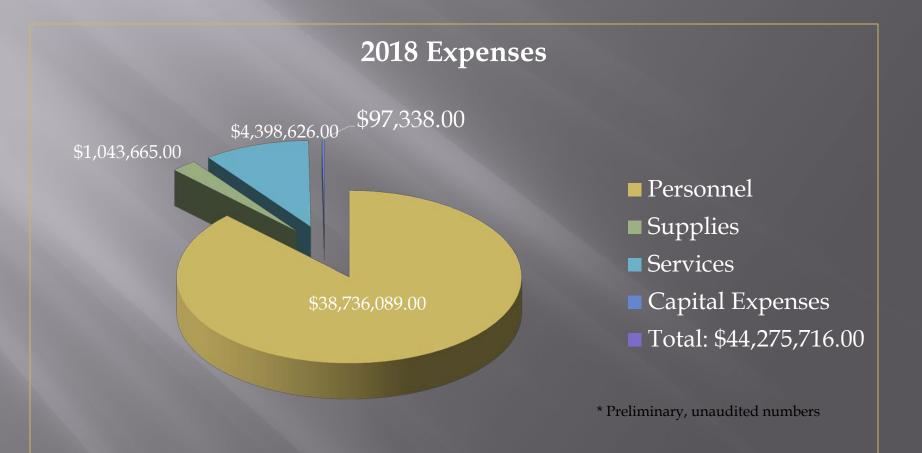


- Administration
- Human Relations
 - EMS
- Operations
 - Logistics
- Special Operations
 - Training and Development
- Fire Investigations
- Fire Prevention Bureau
 - Code Enforcement
 - Fire Prevention Education



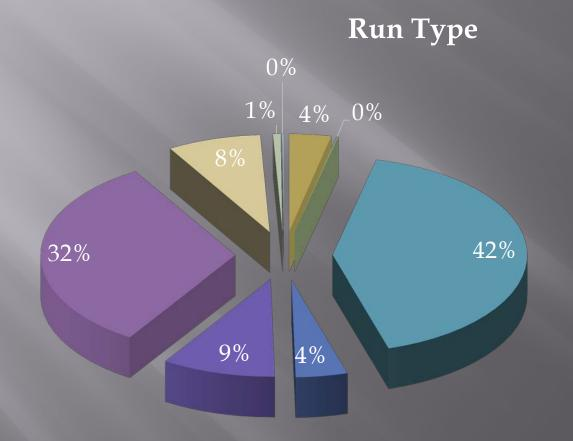


BUDGET










- Fire 825
- Overpressure 35
- Rescue / EMS 9948
- Hazardous Condition 1025
- Service Call 2247
- Good Intent 7707
- False Alarm 1853
- Severe Weather 154
- Special Incident 33
- Total 23827





Fire Types



Structure Fire

■ Vehicle Fire

Outside Brush / Trash Fire

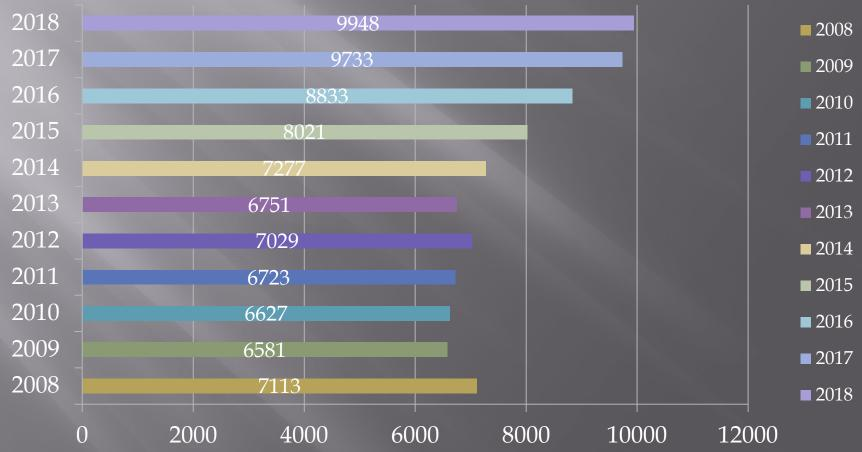
Other Fires

 Total 825 (NOT INCL UNAUTHORIZED)





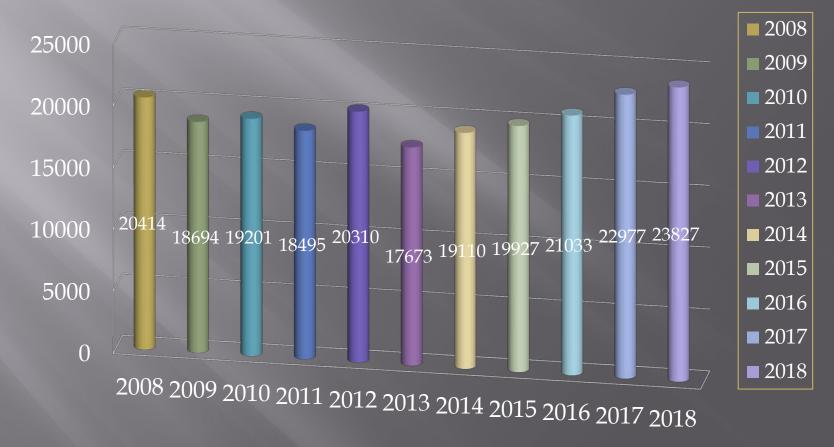
EMS Runs





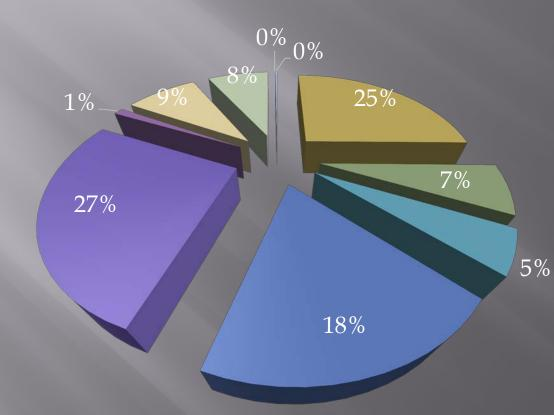
RUN VOLUME

Total Runs





INSPECTIONS



2018 Occupancies



Assembly 1530
Educational 404
Health/Detention 312
Residential 1097
Mercantile 1621
Utility 66
Manufacturing 534
Storage 489
Outside 3
Other 11
Total 6067

EDUCATION

2018 Programs

Learn Not to Burn	20248
Fire Extinguisher Training	60
Juvenile Fire Setter	48
Career Talks	21
Fire Safety Talks / Public	
Education	50
Pre-Schools	0
Survive Alive House	5100
Pub Ed: Smoke Alarm Installs	63
Pub Ed: Other Presentations	956
Pub Ed: Special Events	2150
Total In Attendance	28696



Training Hours

SPECIALTY Hours COMPANY SAFETY / TEAMS, OFFICER, FITNESS, 10626.55 8961.4 DRIVER/OPE 8334.5 RATOR, 6981.7 OSHA, 982.6 INVG / **PREVENTION** 2692.5 EMS, 21353.84 FIREFIGHTING INCIDENT OPS, 38092.65 COMMAND, 1188 FIRE SERVICE Total Hours:

99579

INSTRUCTOR, 365



INVESTIGATIONS

Fire Cause

