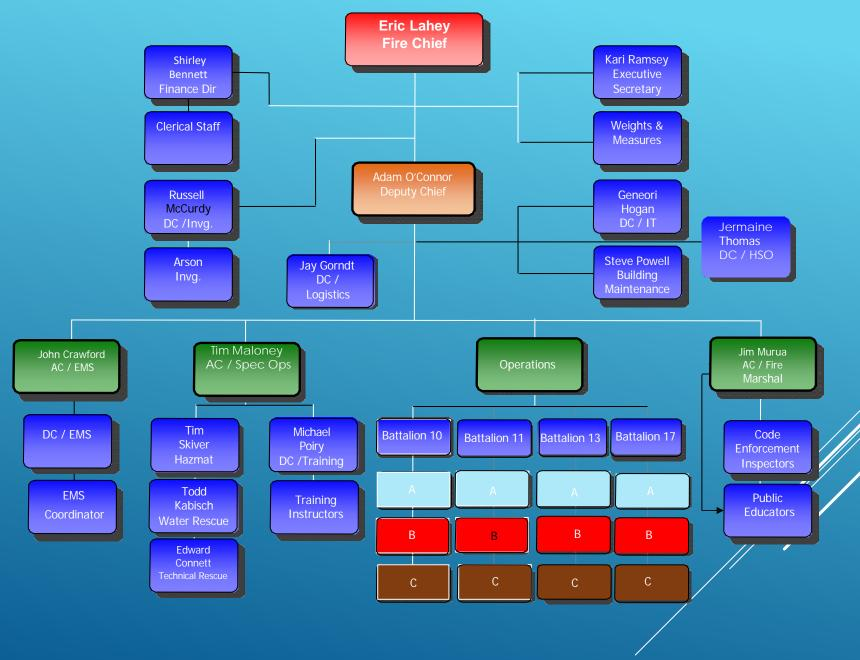


FWFD

2021 STATS

FORT WAYNE FIRE DEPARTMENT



RESOURCES



Fire Stations 18

Sworn Firefighters 352 Civilians 10

Staffed Apparatus 27

18 Engines

5 Ladder Trucks

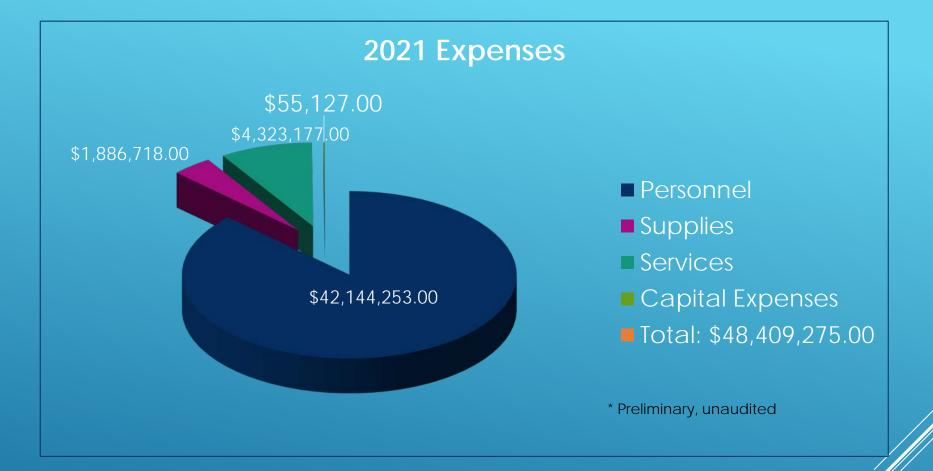
4 Battalion Chiefs



- Administration
- Human Relations
 - EMS
- Operations
 - Logistics
- Special Operations
 - Training and Development
- Fire Investigations
- Fire Prevention Bureau
 - Code Enforcement
 - Fire Prevention





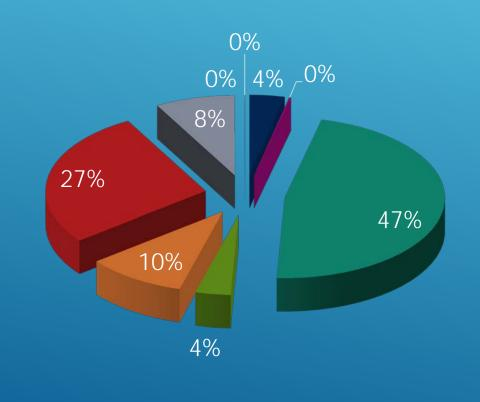


BUDGET



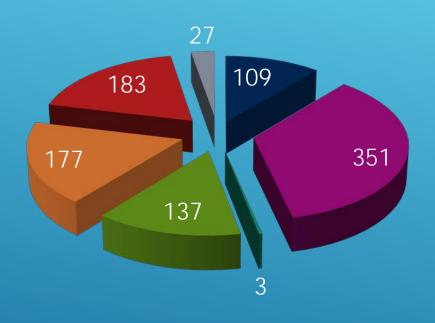
CALLS

Run Type



- Fire 987
- Overpressure49
- Rescue /EMS 13158
- Hazardous Condition 990
- Service Call 2821
- Good Intent 7689
- False Alarm 2246
- Severe Weather
- Special Incident 7
- Total 281/79

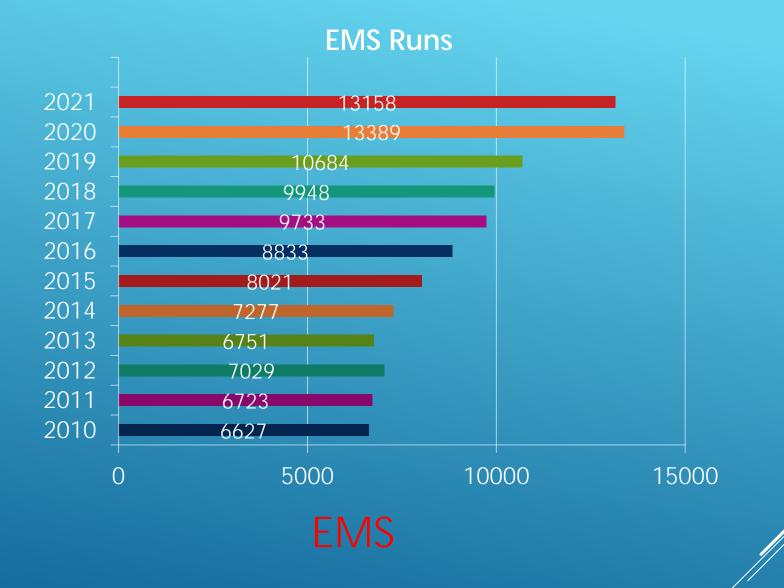




- Fire, other 109
- Structure Fire 351
- Fire in mobile property used as fixed structure 3
- Vehicle Fire 137
- Natural vegetation fire 177
- Outside rubbish fire 183
- Special outside fire 27
- ■Total 987

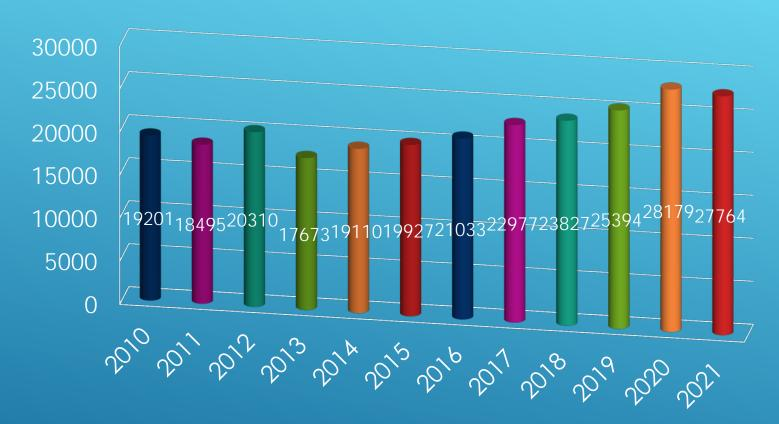
FIRE TYPES





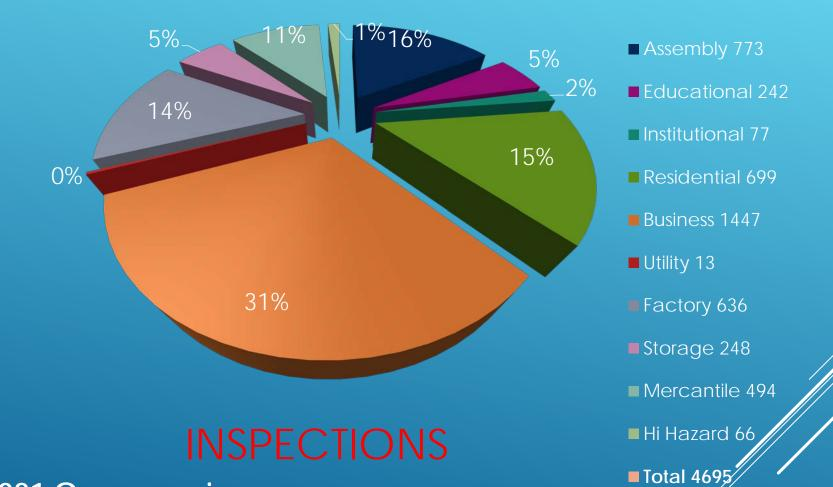


Total Runs



RUN VOLUME







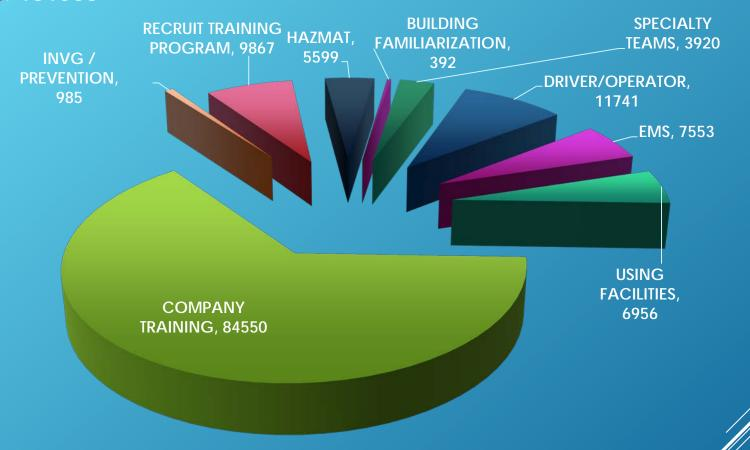
2021 Occupancies

2021 Programs	
Learn Not to Burn	4
Fire Extinguisher Training	10
Juvenile Fire Setter	26
Career Talks	2
Fire Safety Talks / Public	
Education	50
Survive Alive House	89
Pub Ed: Smoke Alarm Installs	444
Zoom Hazard House	183
Pub Ed: Special Events	8
Total In Attendance	29578

EDUCÁTION

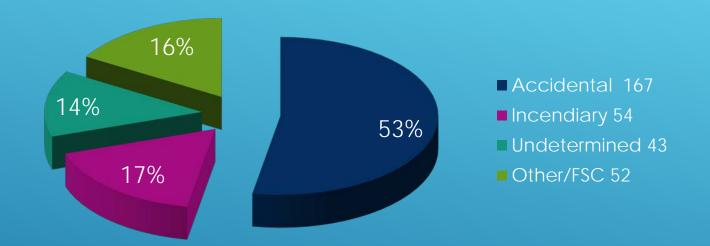


Total Hours: 131563



TRAINING HOURS

Fire Cause



INVESTIGATIONS



THE FWFD



